世界那麽大, 亞太伴您闖天下。





2018 Annual Results





- PART 1 Financial Highlights
- PART 2 Satellite Fleet
- PART 3 Business Prospects
- PART 4 Business Overview
- PART 5 Satellite Footprints







Financial Highlights

	2018	2017	Change
	(HK\$ M)	(HK\$ M)	(%)
Revenue	1,238	1,207	+2.5%
Profit Attributable to Equity Shareholders	507	505	+0.5%

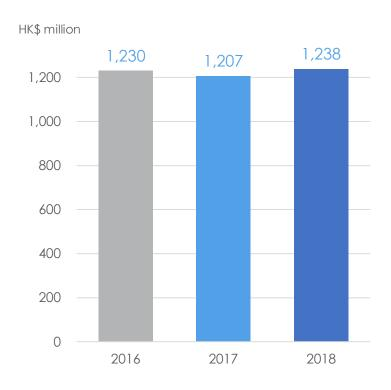
Dividend

The Board has resolved to declare a final dividend of HK11.50 cents per share for the financial year ended 31 December 2018.

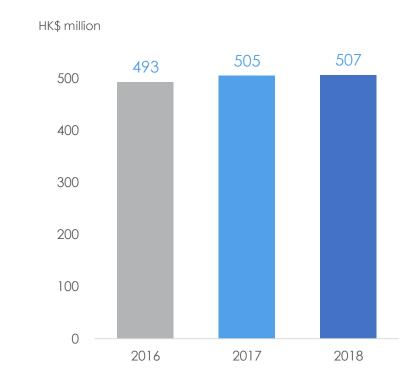


Annual Results

Revenue



Profit Attributable to Equity Shareholders



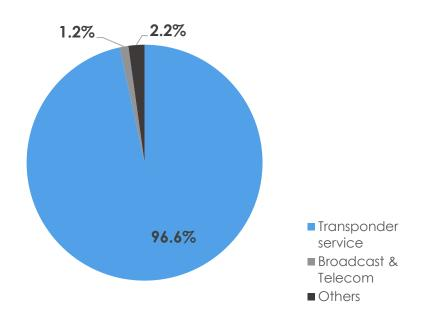


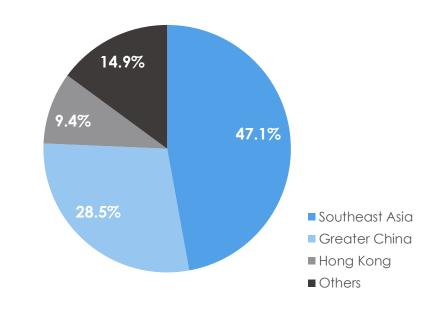
Consolidated Statement of Profit or Loss

(HK\$ million)	2018	2017	% Change
Revenue	1,238	1,207	+2.5%
Cost of Services	(502)	(467)	+7.5%
Gross Profit	736	740	-0.6%
Other Net Income	166	19	+773.7%
Valuation Gain on Investment Properties	(1)	1	-200%
Impairment Loss on PPE	(150)	-	-
Administrative Expenses	(123)	(122)	+0.8%
Profit from operations	628	638	-1.6%
Fair Value Changes on Financial Instruments	2	(16)	+112.5%
Financial Costs	(10)	-	-
Profit Before Taxation	620	622	-0.3%
Income Tax	(113)	(117)	-3.4%
Profit Attributable to Equity Shareholders	507	505	+0.5%
Basic & Diluted Earnings per share (HK\$ cents)	54.47cents	54.20cents	+0.5%



Turnover Breakdown





Note: Greater China includes Mainland China, Taiwan, Macau but excludes Hong Kong

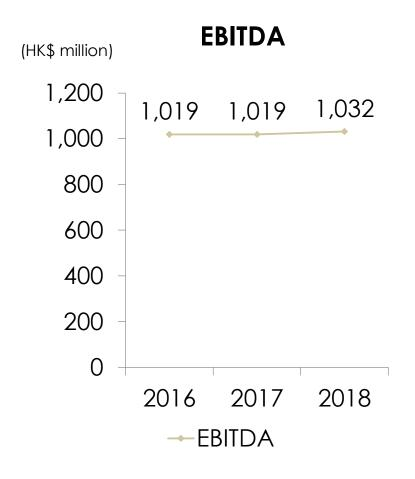


Financial

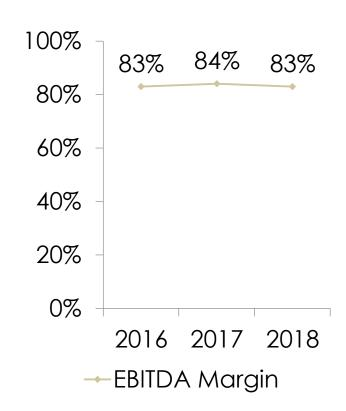
Asset & Liabilities	2018 (HK\$ million)	2017 (HK\$ million)	
Total Assets Total Liabilities	7,154 1,507	7,326 2,025	
Cash			
Free Cash	687	967	
Capital Commitment			
Contracted for Authorised but not contracted for	326 195	913 195	_
	521	1108	



Key Financial Metrics

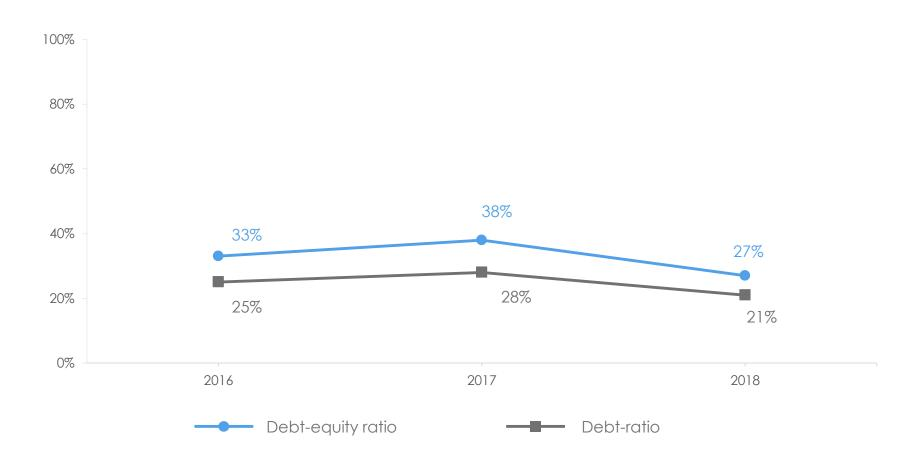


EBITDA Margin





Key Financial Metrics







Satellite Fleet



Satellite Fleet - covers 75% of world's population

	Launch	Platform	C-band	Ku/Ka- band	Orbital Slot
APSTAR- 5C*	2018	FS1300	28	35	138E
APSTAR- 6C	2018	DFH-4	26	19	134E
APSTAR-7	2012	Spacebus 4000C2	28	28	76.5E
APSTAR-9	2015	DFH-4	32	14	142E
APSTAR-5*	2004	FS1300	38	16	Inclined orbit
APSTAR-6	2005	Spacebus 4000C2	38	12	Inclined orbit

^{*} APSTAR-5C and APSTAR-5 are jointly operated by APT and Telesat



Newly launched Satellite

APSTAR-5C

- One of the largest satellites in the region
- Designed with seven wide beam and one HTS (high throughput satellite) beam
- Carry C/Ku/Ka band transponders
- Satellite is launched successfully on 10 September 2018 onboard Space X falcon 9 launch vehicle
- APSTAR-5C has commenced commercial operation and replaced APSTAR-5 satellite on 1 December 2018
- The HTS capacity will greatly enhance group's capability in serving South East Asia region





Newly launched Satellite

APSTAR-6C

- Designed to replace APSTAR-6 satellite with expanded coverage and capacity
- Carry C/Ku/Ka band transponders
- Satellite is launched successfully on 4 May 2018 onboard Long March 3B/E launch vehicle
- APSTAR-6C has officially commenced commercial operation on 1 July 2018





Future Satellite

APSTAR-6D

- The satellite is developed by APT Mobile Satcom the Group's joint venture in Mainland China
- It is a "first of its kind" satellite in Asia Pacific Region
- Full Ku-band HTS (high throughput satellite) payload
- Optimized to serve the fast growing satellite mobility and broadband application
- Expect to be delivered on ground in 2019/launch in early 2020







Business Prospects



Business Prospects

- Looking forward to the year of 2019, the market competition of the satellite industry will be fierce.
- Nevertheless, the transponder utilisation rates of the Group's satellites, APSTAR-5C, APSTAR-6C, APSTAR-7 and APSTAR-9, as the premium satellite resources, will continue to be at satisfactorily high level.
- The High Throughput Satellite (HTS) capacity on APSTAR 5C will fulfil the demand in South East Asia, which is one of Group's key market, to provide broadband network services.
- The successful launches of APSTAR 5C and APSTAR 6C will expand Group's satellite capacity and coverage, and strengthen the Group's ability of sustained and stable growth.





Business Overview



Customer Portfolio





Services

Media

Video distribution & broadcast
Direct to home TV
Content contribution

Broadband

Cellular backhaul Enterprise network IP access

Mobility

Maritime broadband
Inflight broadband
land mobile on the move



Broadcasting & Uplink Services

TV broadcast play-out & uplink
DTH platform
TV turnaround services

Network Services

VSAT network Teleport services

Data Center Services

Rack & Server Hosting
Cloud Management
Service
Data Center Operation
IP Gateway Transit



Ground Facilities

Satellite Control Centre

Control & monitor 5 satellites

Satellite Access Centre

Carrier Signal monitoring (CSM)
Transponder spectrum management
Customer technical support



Network Operation Centre

VSAT network
IP trucking services
Data center / colocation
services

TV Broadcast Centre

Digital TV playout / DVB
platform
Uplink / Turnaround
Occasional use (OU) services



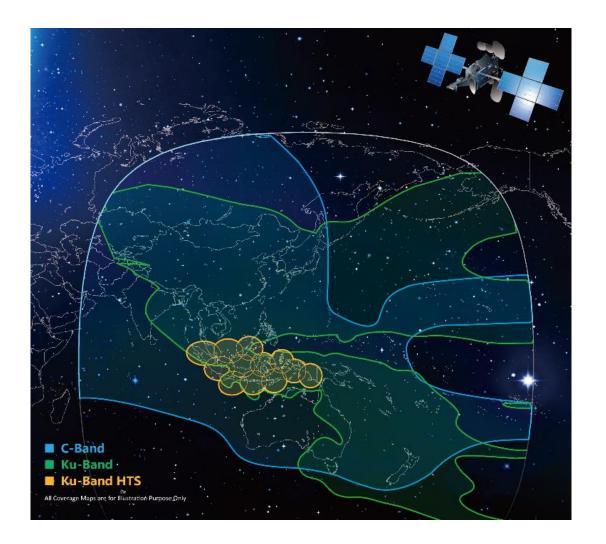


Satellite footprints



APSTAR-5C

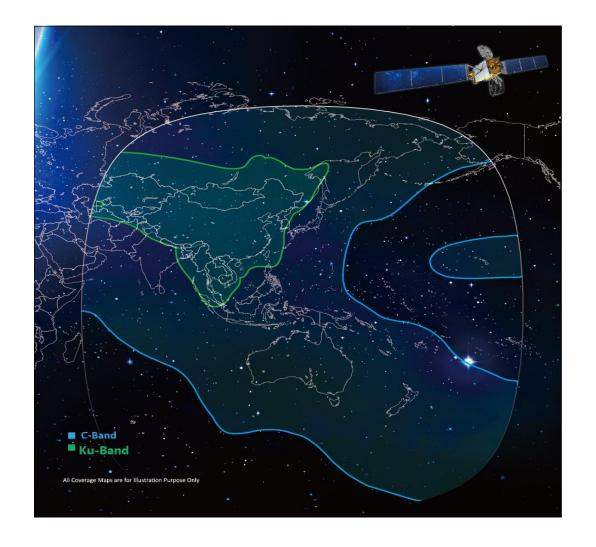
Satellite Platform	SS/L FS-1300
C-band Transponder	28
Coverage	Asia, Oceania, Pacific island, Hawaii
Ku/Ka-band Transponder	35
Wide beam Coverage	China, Mongolia, North pacific, Indo-China, Indonesia & Malaysia, Australia & New Zealand
HTS coverage	South East Asia
Orbital Slot	138E





APSTAR-6C

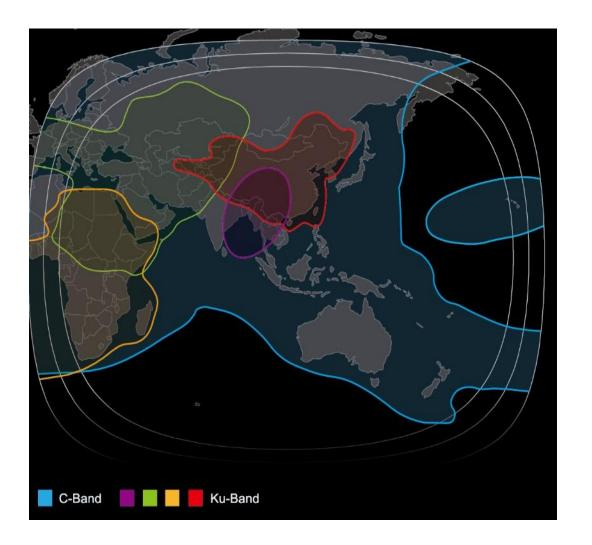
Satellite Platform	CASC DFH-4
C-band Transponder	26
Coverage	Asia, Oceania, Pacific island, Hawaii
Ku/Ka-band Transponder	19
Coverage	China, Mongolia, Indo-China
Orbital Slot	134E





APSTAR-7

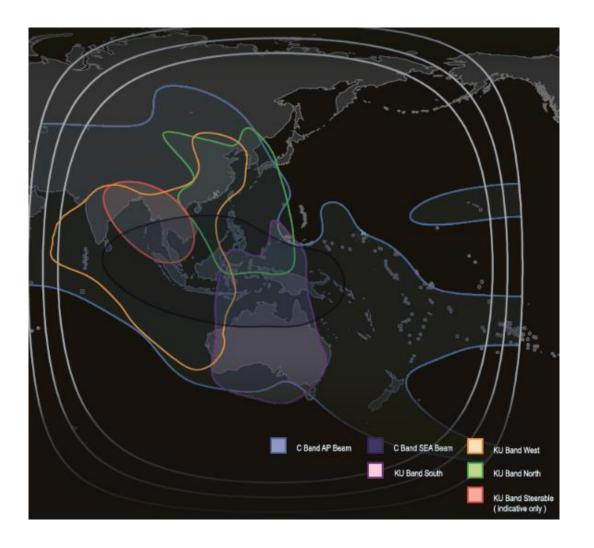
Satellite Platform	TAS SPACEBUS 4000C2
C-band Transponder	28
Coverage	Asia, Australia, Europe, Africa
Ku-band Transponder	28
Coverage	China, Middle East, Africa, steerable beam
Orbital Slot	76.5E





APSTAR-9

Satellite Platform	CASC DFH-4
C-band Transponder	32
Coverage	China, Asia Oceania, Pacific island, Hawaii
Ku-band Transponder	14
Coverage	East Indian Ocean to west Pacific Ocean, steerable beam
Orbital Slot	142E





Disclaimer

- These materials have been prepared by APT Satellite Holdings Limited ("APT") solely for information use during
 its presentation. It may not be reproduced or redistributed to any other person without the permissions from
 APT. By attending this presentation, you are agreeing to be bound by the foregoing restrictions.
- It is not the intention to provide, and you may not rely on these materials as providing, a complete or comprehensive analysis of the company's financial or trading position or prospects. The information and opinions in these materials are provided as at the date of this presentation and are subject to change without notice. None of the Company nor any of its respective affiliates, advisors or representatives shall have any liability whatsoever (in negligence or otherwise) for any loss howsoever arising from any use of these materials.
- The information in this material contains certain forward-looking statements. These include statements regarding outlook on future development schedules, business plans and expectations of capital expenditures.
- These statements are based on current expectations that involve a number of risks and uncertainties which could cause actual results to differ from those anticipated by the Company.
- The materials and information in the presentations and other documents are for informational purposes only, and are not an offer or solicitation for the purchases or sale of any securities or financial instruments or to provide any investment service or investment advice.



THANK YOU



APT Satellite Holdings Limited

Investor Relations

ir@apstar.com

+852 2600 2100

22 Dai Kwai Street, Tai Po Industrial Estate, Tai Po, New Territories, Hong Kong